QNE KNOWLEDGE BASE



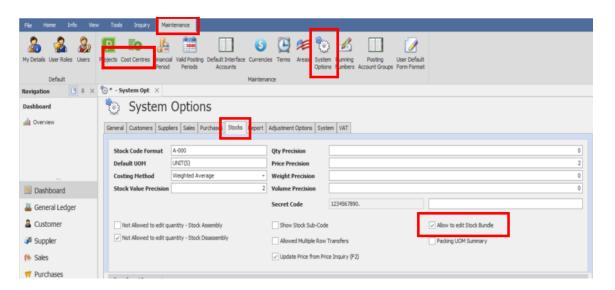
How to Allow Editing of Sub-items within the Bundle

Problem Scenario:

Bundled Item is used to grouped several items together (sub-items) and sold it as a single unit for one price. However, there are instances that a certain Sales transaction may not use exactly the same items within the bundle. Thus, system has an option to allow modification of the set Bundled Item. It may be a replacement of another item, removal or adding a new item.

Procedure:

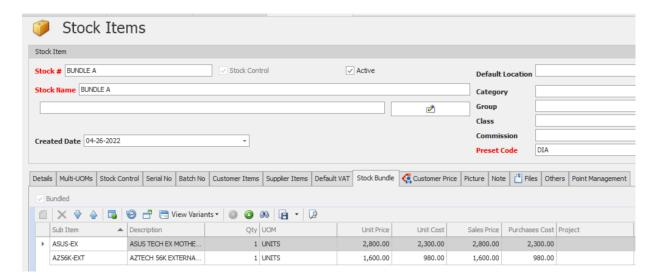
1. To allow editing of Bundled Item, go to Maintenance > System Options > Stocks. Tick Allow to Edit Stock Bundle.



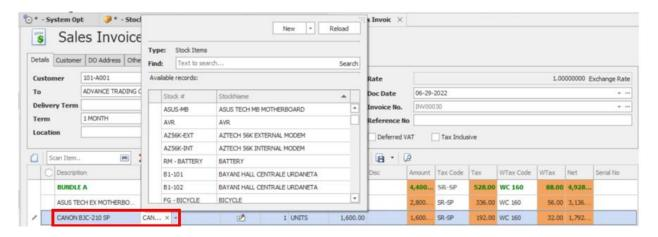
QNE KNOWLEDGE BASE

How does it work?

Below is the existing setup of a sample Bundled Item.



Go to Sales Invoice, select the sample Bundled Item and replace one of the sub-items e.g., AZ56K-EXT was changed to CANON BJC-210 SP.





For further concerns regarding this matter, please contact support to assist you or create ticket thru this link https://.qne.com.ph